
## Item code 11.2645.2431.22





## Decorative and minimalist luminaire with neutral aesthetic from the TROLL family Tubular LED.

## DESCRIPTION

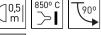
Decorative and minimalist luminaire with neutral aesthetic from the TROLL family Tubular LED setting an advanced and innovative thermal balance system through passive dissipation with stable colour temperature of 4000° K (neutral white) optimised to be used as general lighting of commercial or domestic areas, as well as contract spaces where aesthetic and design were a relevant requirement. Designed for Ceiling suspended installation. Luminaire body built in extruded aluminium finished in anthracite with black interior Luminaire built-in an high purity aluminium reflector with tempered protection glass with an angle beam of 36°. Luminaire sets a 17 W LED source with CRI higher than 85 % and a chromatic dispersion lower than 3 SMCD. Fixture has a luminous flux of 2120  $\,$ Lm, with an efficiency of 106 Lm/W and a total consumption of 20 W. The average life for the luminaire is  $50000\ h$  (stabilised at a minimum flux of  $70\ \%$  from the original). Luminaire built-in an auxiliary gear ON/OF fed at 220-240V; 50/60 Hz.

Item code	11.2645.2431.22
Product type	IN
Category	Surface Downlights
Family	Tubular-S
Subfamily	Tubular M
Materials	Luminaire body built in extruded aluminium.
Optical system	Luminaire built-in a high purity aluminium reflector with tempered protection glass.
Installation instructions	Luminaire designed for Ceiling suspended installation.
Pictograms	( 6 0.5   850° C   T90°














Dimensions		
Product dimensions (mm)	ø108 x 345	
Net weight (g)	1800	

Product		
Real power (W)	20	
Real luminous flux (Lm)	2120	
Luminous efficiency (Lm/W)	106	
Beam angle (°)	36	
Life time (h)	50000	
IP	20	
Electrical class insulation	Class 1	
Operating temperature	from -20°C to 35°C	
Electrical feeding	220240V, 50/60Hz	
Colour	Anthracite	
Energy efficiency class	<b>A</b> +	

Control gear	
Control gear included	Yes
Control gear	Electronic Control Gear
Factor de potencia	0,99

Light source		
Light source included	Yes	
Light source	Led	
Nominal power (W)	17	
Nominal luminous flux (Lm)	2300	
Colour temperature (K)	4000	
Colour consistency (SDCM)	3	
CRI	90	



Accesories	
11.1645.0001.22	On-Off base area
11.1645.0002.22	On-Off half-surface area