
## Item code 11.2645.6331.63





Decorative and minimalist luminaire with neutral aesthetic

from the TROLL family Tubular LED.

## DESCRIPTION

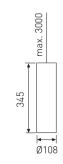
Decorative and minimalist luminaire with neutral aesthetic from the TROLL family Tubular LED setting an advanced and innovative thermal balance system through passive dissipation with stable colour temperature of 3000° K (warm white) optimised to be used as general lighting of commercial or domestic areas, as well as contract spaces where aesthetic and design were a relevant requirement. Designed for Ceiling suspended installation. Luminaire body built in extruded aluminium finished in white with golden interior Luminaire built-in an high purity aluminium reflector with tempered protection glass with an angle beam of 36°. Luminaire sets a 25 W LED source with CRI higher than 85 % and a chromatic dispersion lower than 3 SMCD. Fixture has a luminous flux of 2553 Lm, with an efficiency of 88,03 Lm/W and a total consumption of 29 W. The average life for the luminaire is 50000 h (stabilised at a minimum flux of 70 % from the original). Luminaire built-in an auxiliary gear ON/OF fed at 220-240V; 50/60 Hz.

Item code	11.2645.6331.63
Product type	IN
Category	Surface Downlights
Family	Tubular-S
Subfamily	Tubular M
Materials	Luminaire body built in extruded aluminium.
Optical system	Luminaire built-in a high purity aluminium reflector with tempered protection glass.
Installation instructions	Luminaire designed for Ceiling suspended installation.
Pictograms	0,5   C € 850° C → 1

Dimensions		
Product dimensions (mm)	ø108 x 345	_
Net weight (g)	1800	

Scheme

Scheme




Product		
Real power (W)	29	
Real luminous flux (Lm)	2553	
Luminous efficiency (Lm/W)	88,03	
Beam angle (°)	36	
Life time (h)	50000	
IP	20	
Electrical class insulation	Class 1	
Operating temperature	from -20°C to 35°C	
Electrical feeding	220240V, 50/60Hz	
Colour	Ceramic white	
Energy efficiency class	<b>A</b> +	

Control gear	
Control gear included	Yes
Control gear	Electronic Control Gear
Factor de potencia	0,99
Light source	
Light source included	Yes
Light source	Led
Nominal power (W)	25
Nominal luminous flux (Lm)	2800
Colour temperature (K)	3000
Colour consistency (SDCM)	3
CRI	90

Photometry

Photometry



TUBULAR-S - TUBULAR M

Item code 11.2645.6331.63



Accesories		
11.1645.0001.63	On-Off base area	
11.1645.0002.63	On-Off half-surface area.	

